Modelling self spreading vaccines in a reasonable worst case influenza pandemic in the UK

Peter Clark

Department of Health and Social Care

2019/4/11

Motivation Why is influenza a priority?

- ▶ In 1918 Spanish flu killed 50-100 million people. [6]
- It's the number 1 risk on the national risk register. [9]

Why was Spanish flu very bad?

- Miss-copied viral RNA over stimulates the cytokine generation pathway. [10] People literally drowned in their own white blood cells.
- Unlike normal flu can grow in lung, throat and nose facilitating secondary lung infection. [11]



Why self spreading vaccines?

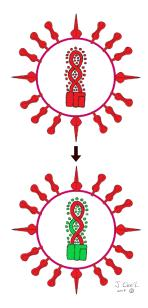
- Vaccine delay. Several months till first doses of pandemic specific vaccine delivered.
- Limitation of prepandemic vaccines.
 - Less effective than specific vaccine.
 - Almost completely ineffective if H type of virus different from vaccine.
 - Need to be replaced periodically.
- Recombinant vaccines difficult to manufacture at scale. One or 2 million doses of a recombinant vaccine is a drop in the ocean.

What is a self spreading vaccine?

- Spreads like a disease
- Does very little harm (compared to the pandemic)
- Acquired immunity to vaccine also confers immunity to the pandemic.
- Get cow pox now to avoid small pox later

Constructing a pandemic flu self spreading vaccine

- Immune system primarily recognize a virus by the proteins on its surface, antibodies can block these neutralizing the virus.
- genes expressed in infected cells can vary with out effecting immune system recognition
- Genetically modify pandemic to replace high lethality genes with low lethality counterparts.
- Release into general population.



Genes of interest

- swapping polymerase complex genes (PA, PB1, PB2 & NP) between ordinary flu and 1918 flu swaps the lung infecting capability. [11]
- Replacing polymerase gene PB1 in H5N1 with a high-fidelity mutant gene prevented the triggering of cytokine storm and reduced lethality roughly 10 fold.[10]

SEIR Equations

$$\frac{dS}{dt} = -\frac{\beta (I_A + I_B) S}{N}$$
(1)

$$\frac{dE_A}{dt} = \frac{\beta I_A S}{N} - \gamma_1 E_A \qquad \qquad \frac{dE_B}{dt} = \frac{\beta I_B S}{N} - \gamma_1 E_B \qquad (2)$$

$$\frac{dI_A}{dt} = \gamma_1 E_A - \gamma_2 I_A \qquad \qquad \frac{dI_B}{dt} = \gamma_1 E_B - \gamma_2 I_B \qquad (3)$$

$$\frac{dR_A}{dt} = \gamma_2 I_A \qquad \qquad \frac{dR_B}{dt} = \gamma_2 I_B \qquad (4)$$

Parameters

- $\frac{\beta}{\gamma} = R_0 = 2.011797$ [1]
- $\frac{1}{\gamma_1} = 0.64$ average incubation period. [4] (2 in sensitivity analysis) [2]
- $\frac{1}{\gamma_2} = 1.27$ average infectious period. [4] (4 in sensitivity analysis) [2]
- proportion of infections that are symptomatic cases 62.5% [1]
- case fatality rate 2.5% for pandemic (based on reasonable worst case). 0.4% for self spreading vaccine (based on 1968 pandemic next most severe of 20th century) [1]

Starting Conditions

Vaccine Production by Cell Culture

"A single use bioreactor with a working volume of 30 L would provide sufficient LAIV for the preparation of approximately 2.4 million doses of monovalent vaccine in a single run." [8]

- We assume 1.8m to 2.8m doses
- Assumed initially 1 infection and no vaccine infections.
- First official day of pandemic calculated as average day first fatality enters infectious phase.
- Vaccine introduced in one day measured relative to official start.
- Doses administered to infected individuals assumed to have no effect.

Impact in Lives [3]

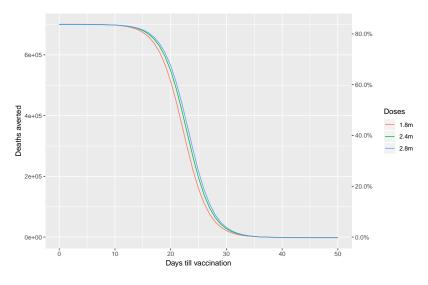


Figure 1: $\gamma_1^{-1} = 0.64 \& \gamma_2^{-1} = 1.27$

Impact in Lives [3]

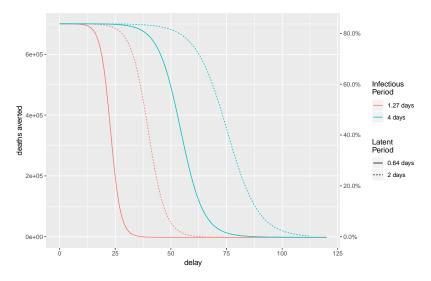


Figure 2: 2.4m doses

Speed is more important than Doses [3]

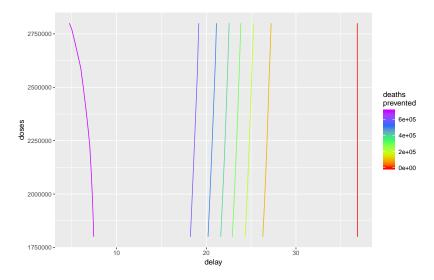


Figure 3: $\gamma_1^{-1} = 0.64 \& \gamma_2^{-1} = 1.27$

Implementation (How I'm getting my mad science badge!)

- Next generation sequencing of Influenza virus. (days) [7]
- Gibson assembly of insilico designed vaccine. (within a day) [5]
- Production in Bioreactor.



- Administration. Approximately 2.3m higher education students in uk.
- Concentrated in geographically small areas.
- Mostly in age group where vaccine most beneficial.
- ► Do not work so absence will not cause economic disruption.
- Mostly have 2nd homes to go to spreading the vaccine.

Ethics and Implications

- Self spreading vaccine is less lethal not non lethal. It can still kill.
- For most people infection reduces risk of death.
- ► No consent possible from majority of patients.
- Some people will die who would other wise have lived even though fewer people die over all. (trolley problem)

Potential for further work

- Age structured models.
- Models addressing geographical spread.
- Models that take into account the application of antivirals and antibiotics.

Bibliography I

- [1] Spi-m modelling summary for pandemic influenza. online, november 2018. URL https://www.gov.uk/government/publications/spi-mpublish-updated-modelling-summary.
- [2] B. Cao, X.-W. Li, Y. Mao, J. Wang, H.-Z. Lu, Y.-S. Chen, Z.-A. Liang, L. Liang, S.-J. Zhang, B. Zhang, L. Gu, L.-H. Lu, D.-Y. Wang, and C. Wang. Clinical features of the initial cases of 2009 pandemic influenza a (h1n1) virus infection in china. *New England Journal of Medicine*, 361(26):2507–2517, 2019/03/02 2009. doi: 10.1056/NEJMoa0906612. URL https://doi.org/10.1056/NEJMoa0906612.
- [3] P. Clark. Self spreading vaccine (github), april 2019. URL https: //github.com/c0d4w4rri0r/self-spreading-vaccine.

Bibliography II

- [4] A. Cori, A. J. Valleron, F. Carrat, G. Scalia Tomba,
 - G. Thomas, and P. Y. Boëlle. Estimating influenza latency and infectious period durations using viral excretion data. *Epidemics*, 4(3):132-138, 2012. doi: https://doi.org/10.1016/j.epidem.2012.06.001. URL http://www.sciencedirect.com/science/article/pii/ S175543651200031X.
- [5] P. R. Dormitzer, P. Suphaphiphat, D. G. Gibson, D. E. Wentworth, T. B. Stockwell, M. A. Algire, N. Alperovich, M. Barro, D. M. Brown, S. Craig, B. M. Dattilo, E. A. Denisova, I. De Souza, M. Eickmann, V. G. Dugan, A. Ferrari, R. C. Gomila, L. Han, C. Judge, S. Mane, M. Matrosovich, C. Merryman, G. Palladino, G. A. Palmer, T. Spencer, T. Strecker, H. Trusheim, J. Uhlendorff, Y. Wen, A. C. Yee, J. Zaveri, B. Zhou, S. Becker, A. Donabedian, P. W. Mason, J. I. Glass, R. Rappuoli, and J. C. Venter. Synthetic generation of influenza vaccine viruses for rapid

Bibliography III

response to pandemics. Science Translational Medicine, 5 (185):185ra68-185ra68, 2013. ISSN 1946-6234. doi: 10.1126/scitranslmed.3006368. URL https://stm.sciencemag.org/content/5/185/185ra68.

- [6] N. P. Johnson and J. Mueller. Updating the accounts: global mortality of the 1918-1920" spanish" influenza pandemic. *Bulletin of the History of Medicine*, 76(1):105–115, 2002.
- [7] M. W. Keller, B. L. Rambo-Martin, M. M. Wilson, C. A. Ridenour, S. S. Shepard, T. J. Stark, E. B. Neuhaus, V. G. Dugan, D. E. Wentworth, and J. R. Barnes. Direct rna sequencing of the coding complete influenza a virus genome. *Scientific reports*, 8, 2018.
- [8] E. Milian and A. A. Kamen. Current and emerging cell culture manufacturing technologies for influenza vaccines. *BioMed Research International*, 2015:11, 2015. URL http://dx.doi.org/10.1155/2015/504831.

Bibliography IV

[9] C. Office. National risk register of civil emergencies, 2017. URL https:

//www.gov.uk/government/publications/nationalrisk-register-of-civil-emergencies-2017-edition.

[10] A. J. W. te Velthuis, J. C. Long, D. L. V. Bauer, R. L. Y. Fan, H.-L. Yen, J. Sharps, J. Y. Siegers, M. J. Killip, H. French, M. J. Oliva-Martín, R. E. Randall, E. de Wit, D. van Riel, L. L. M. Poon, and E. Fodor. Mini viral rnas act as innate immune agonists during influenza virus infection. *Nature Microbiology*, 3(11):1234–1242, 2018. doi: 10.1038/s41564-018-0240-5. URL https://doi.org/10.1038/s41564-018-0240-5.

Bibliography V

[11] T. Watanabe, S. Watanabe, K. Shinya, J. H. Kim, M. Hatta, and Y. Kawaoka. Viral rna polymerase complex promotes optimal growth of 1918 virus in the lower respiratory tract of ferrets. *Proceedings of the National Academy of Sciences*, 106(2):588–592, 2009. ISSN 0027-8424. doi: 10.1073/pnas.0806959106. URL https://www.pnas.org/content/106/2/588.